This datasheet interacts with the catalogues below





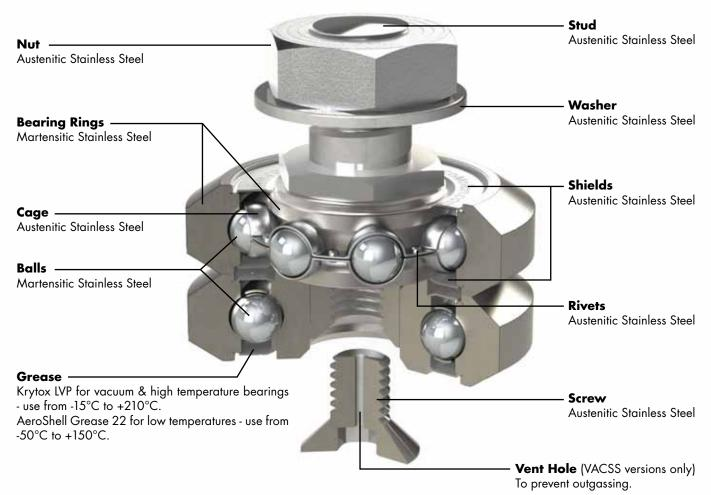


HepcoMotion®

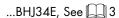
Vacuum & Extreme Temperature Bearings and Track Rollers

HepcoMotion® Vacuum & Extreme Temperature Bearings and Track Rollers are designed for extreme environments. They are available in sizes from 18 to 54mm in diameter, with a broad range of fixing styles, and with load capacities from 180 to 4,200N. They can be used with stainless steel linear and curved slides from the Hepco SL2 and PRT2 ranges.

Both the VACSS range of vacuum & high temperature bearings and the LTSS range of low temperature bearings use components which are entirely made from stainless steel. Their construction and materials are shown below.









Track Roller, See 🛄 4

www.HepcoMotion.com

Vacuum & High Temperature Bearings



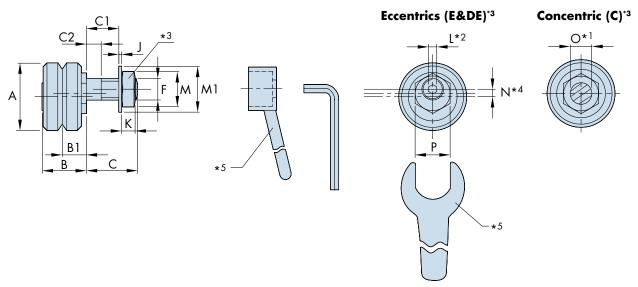
Hepco VACSS Vacuum & High Temperature Bearings are made entirely from stainless steel parts and are lubricated internally for life using Krytox LVP grease. They are suitable for use in high vacuum, at temperatures from -15°C to +210°C, and in the presence of oxygen. They are widely used in applications including semiconductor wafer manufacture, aerospace components, vapour deposition processes, LCD panel and plasma display manufacture and in vacuum evaporation equipment.

The bearings have the same dimensions as those in the HepcoMotion SL2 range (visit www.HepcoMotion.com/SL2datauk and select SL2 catalogue 12-13). They are compatible with SL2 stainless steel linear slides, as well as the stainless steel rings and tracks in the Hepco PRT2 range (visit www.HepcoMotion.com/PRT2datauk).

The ...J18... bearings have a different construction to the larger sizes, using a one-piece outer wheel into which two smaller bearings are fitted. This size is not available in the low temperature LTSS version.

These bearings can be supplied with alternative grease, without grease or without shields, on request.

Through Fixing Type (SJ/LJ)



	Part Number				(C1		C2				
		A	В	B1	SJ	LJ	SJ	LJ	SJ	LJ	D ±0.025	E	
	J18	18	12.4	6.75	7.4	14	3.4	10	2.4	2.5	14.00	7	
	J25	25	16.6	9	9.8	19	3.8	13	2.2	4.9	20.27	10	
	J34	34	21.3	11.5	13.8	22	6.6	14.8	5.2	5.9	<i>27</i> .13	12	
	J54	54	34.7	19	17.8	30	8.2	20.4	5.7	<i>7</i> .9	41. <i>7</i> 6	25	

Q	R*4	S	S1	т	TI	Т2	U ±0.1	U1	v	w	x	Y	Z	
2	1.2	8	10.5	10	4	8	38	54	11	24.5	M4	7	7	
3	1.5	7	9	12	5	10	50	72	14	32	M5	8.5	10	
4	2.0	9.5	8.5	17.5	6.5	12.5	60	90.5	17	42	M6	10	14	
8	3.0	14.5	16.4	23.5	10.5	18.5	89.5	133	25	62	M8	13	20	

Notes:

- 1. It is recommended that holes to suit bearing mounting studs should be reamed to tolerance F6 for a sliding fit.
- 2. Eccentric bearing fixing studs are supplied with hexagon sockets for adjustment as shown.
- 3. Nuts and washers are supplied with both concentric and eccentric SJ/LJ type bearings.
- 4. 'N' is the eccentric offset due to the eccentric design (2 x N = total stroke). R dimension is both the eccentric offset of the adjusting nut and total stroke at the bearing centreline.
- 5. For adjusting tool part numbers see table. For adjustment procedure and fixing nut tightening torques see HepcoMotion SL2 catalogue 20.
- 6. To calculate the load capacity and life of systems using these bearings, please use the methods shown in the HepcoMotion GV3 catalogue (visit www.HepcoMotion.com/GV3datauk and select GV3 catalogue [1] 59).

Low Temperature Bearings



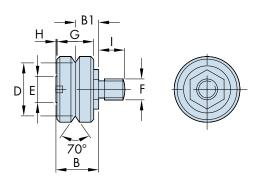
Hepco LTSS Low Temperature Bearings are lubricated internally for life using AeroShell Grease 22 which is suitable for use at temperatures from -50°C to +150°C. This lubricant enables use in much colder conditions than the VACSS bearings, opening up applications in cold stores and specialised freeze dry equipment.

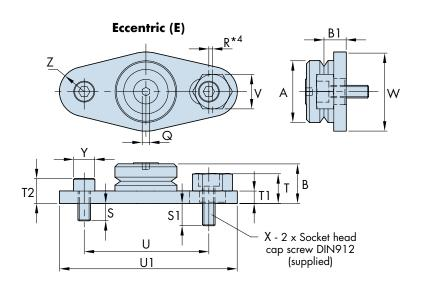
Through Hole Fixing type is available in two stud lengths covering most thicknesses of mounting plate. Both are available in **Concentric (C)** which are fixed, **Eccentric (E)**, adjustable, and **Double Eccentric (DE)** which have sufficient adjustment to enable a carriage to be disengaged from the slide.

Blind Hole Fixing type (BHJ) allows mounting into a solid machine base where through mounting holes are not possible, or where the thickness of the mounting plate is too great. The Blind Hole Fixing type is also useful where adjustment from the front is preferred or where access to the opposite side of the mounting hole is restricted. They are available in **Concentric (C)** which are fixed, or **Eccentric (E)** which are adjustable.

Blind Hole Fixing Type (BHJ)

Concentric (C)





_			ı	J	К	L	М	MI	N	*4	O .1	P
F Metric Fine	G	Н							Е	DE	+0.0	
M6 x 0.75	10	0.6	7.4	0.8	3.2	2.5	10	13	0.7	2.6	6	11
M8 x 1	14	0.5	9.8	1	5	3	13	17	0.75	2.75	8	13
M10 x 1.25	18	0.7	13.8	1.25	6	4	17	21	1	3.6	10	15
M14 x 1.5	28	1.6	17.8	1.6	8	6	22	28	1.5	5.5	14	27

		Max Working Load Capacities (N) ^{*6}				Basic Lif	e*6	S	Weig	Part		
Wrench'5	Tool ^{*5}	Lubricated		D	ry			C L C/E	/ .	D 6	ВНЈЕ	
5		Axial	Radial	Axial	Radial	Lubricated	Dry	3JC/E	LJC/E	впјС	BHJE	Nomber
AT18	RT6	60	180	36	72	80	50	19	20	18	45	J18
AT25	RT8	240	450	80	160	50	70	48	51	43	105	J25
AT34	RT10	520	900	160	320	100	100	115	120	105	235	J34
AT54	RT14	1,350	2,400	360	720	250	150	415	425	390	800	J54

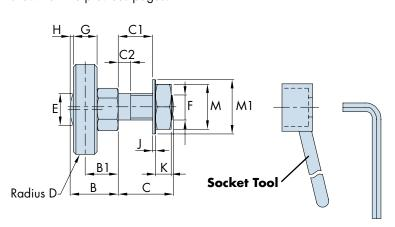
Ordering Details VAC SS SJ 25 Bearing Type: **VAC** = Vacuum & High Temperature Journal type: **C** = Concentric (fixed) **LT** = Low Temperature **E** = Eccentric (adjustable) **DE** = Eccentric (adjustable SJ/LJ only) **SS** = Stainless steel Fixing type: **SJ** = Short stud Bearing diameter **LJ** = Long stud options are 18, 25, 34 & 54 BHJ = Blind hole fixing (Size 18 not available as LT grade)

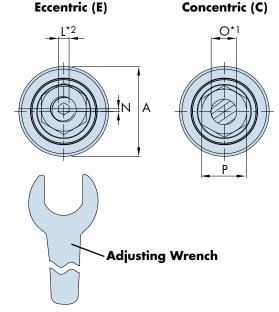
Vacuum & Extreme Temperature Track Rollers



HepcoMotion Vacuum & High Temperature and Low Temperature Track Rollers are available mounted on both concentric and eccentric through hole fixing studs. They are available in diameters 25, 34 & 54mm with load capacities up to 4,200N. Track rollers can be run with any suitable flat track, or can be used as cam-followers.

Materials and greases are the same as are used on the VACSS vacuum & high temperature and LTSS low temperature V bearings shown on the previous pages.





Part Number	A	В	B1	С	C1	C2	D	E	F Metric Fine	G	Н	J	K
LRN25	25	14.5	10	19	13	5	500	10	M8x1	7	1	1	5
LRN34	34	18.2	12.5	22	14.8	6	500	12	M10x1.25	9	1.2	1.25	6
LRN54	54	29.5	21	30	20.4	8	500	23.5	M14x1.5	14	1.4	1.6	8

L*2	M	M1	N	O ⁻¹	P	Adjusting Wrench		Weight	Max Working Load Capacity ⁴	Roller Static and Dynamic Radial Load Capacities (N) ³		
				+0 -0.03				g	Load Capacity	Co	С	
3	13	1 <i>7</i>	0.75	8	13	AT25	RT8	40	800	1,092	2,632	
4	17	21	1	10	15	AT34	RT10	85	1,400	1,905	4,078	
6	22	28	1.5	14	27	AT54	RT14	310	4,200	5,319	10,965	

Ordering Details

Bearing Type: **VAC** = Vacuum & High Temperature-LT = Low Temperature

SS = Stainless steel-

VAC SS LRN25 C

C = Concentric (fixed) or **E** = Eccentric (Adjustable)

- LRN = Indicates a track roller, 25 denotes the diameter in mm

Notes:

- 1. It is recommended that holes to suit Track Roller mounting studs should be reamed to tolerance F6 for a sliding fit.
- 2. Eccentric Track Roller fixing studs are supplied with hexagon sockets for adjustment as shown.
- 3. The quoted static and dynamic load capacities are based on industry standard calculations. These do not accurately reflect system performance, and are only provided for comparison with other systems.
- 4. Please use the Max Working Load figures and the load/life calculations shown in the HepcoMotion GV3 catalogue to determine roller performance (visit www.HepcoMotion.com/GV3datauk and select GV3 catalogue (a) 60).

HepcoMotion®, Lower Moor Business Park, Tiverton Way, Tiverton, Devon, England EX16 6TG

Tel: +44 (0) 1884 257000

Fax: +44 (0) 1884 243500 **E-mail:** sales@hepcomotion.com

INVESTOR IN PEO





www.HepcoMotion.com